

(530) 599-9001 /www.calaglabs.com Lic# C8-000001-LIC

CBD Broad Spec Pico - 20240806

CBD Broad 20240806

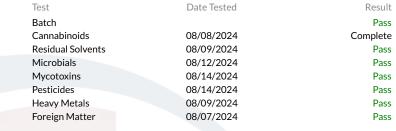
7.6mg/pr ml

Sample ID: 2408CRG1697.4608 Strain: 20240806 Matrix: Concentrates & Extracts Type: Other Sample Size: 1 units; Batch:

Produced: Collected: Received: 08/07/2024 Completed: 08/14/2024 Batch#: 20240806



Summary



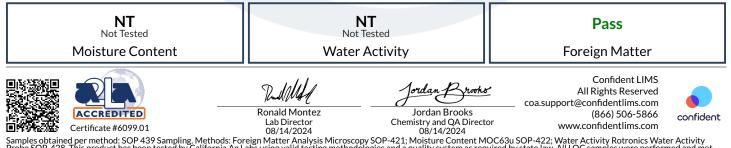
Cannabinoids

ND ND Total THC		155.	3.114 mg/serving 155.710 mg/container Total CBD		5.442 mg/serving 272.118 mg/container Total Cannabinoids		5.670 mg/serving 283.490 mg/container Total Unconverted Cannabinoids		
Analyte	LOD	LOQ	Results	Results	Results	Results	Results	Results	
	mg/g	mg/g	%	mg/g	mg/mL	mg/unit	mg/serving	mg/container	
THCa	0.2608	0.3920	ND	ND	ND	ND	NĎ	ND	
∆9-THC	0.2568	0.3920	ND	ND	ND	ND	ND	ND	
Δ8-THC	0.2696	0.3920	ND	ND	ND	ND	ND	ND	
THCV	0.3368	0.3920	ND	ND	ND	ND	ND	ND	
CBDa	0.3152	0.3920	0.185	1.85	1.85	1.85	1.849	92.456	
CBD	0.1936	0.3920	0.149	1.49	1.49	1.49	1.493	74.626	
CBDV	0.3368	0.3920	ND	ND	ND	ND	ND	ND	
CBN	0.1056	0.3920	0.118	1.18	1.18	1.18	1.184	59.210	
CBGa	0.3232	0.3920	ND	ND	ND	ND	ND	ND	
CBG	0.2256	0.3920	0.114	1.14	1.14	1.14	1.144	57.197	
CBC	0.3216	0.3920	ND	ND	ND	ND	ND	ND	
Total			0.567		5.67	5.67	5.670	283.490	

Notes: 1 mL = 1g. 50 serving(s) per container. Method: HPLC SOP-420

Total THC means the sum of THC, delta 8 THC, and THCA. Total THC is calculated using the following equation: Total THC (mg/g) = [(delta 8-THCA concentration (mg/g) + delta 9-THCA concentration (mg/g)) x 0.877] + [delta 8-THC concentration (mg/g) + delta 9-THC concentration (mg/g)]

LOQ = Limit of Quantitation; The reported result is based on a sample weight with the applicable moisture content for that sample; Unless otherwise stated all quality control samples performed within specifications established by the Laboratory. Measurement uncertainty is not taken into account when statements of conformity (Pass/fail) are made in this report. The decision rule, i.e. All statements of conformity, in this report are made according to the action limits set by CA-DCC (Pass-results within limits/specifications, Fail-results exceed limits/specifications) and can be found within California Code of Regulations Title 4 Division 19. Department of Cannabis Control



Samples obtained per method: SOP 439 Sampling. Methods: Foreign Matter Analysis Microscopy SOP-421; Moisture Content MOC63u SOP-422; Water Activity Rotronics Water Activity Probe SOP-428. This product has been tested by California Ag Labs using valid testing methodologies and a quality system as required by state law. All LQC samples were performed and met the prescribed acceptance criteria in 4 CCR section 15730, pursuant to 4 CCR section 15726 (e)(13). Values reported relate only to the product tested. California Ag Labs makes no claims as to the efficacy, safety or other risks associated with any detected or non-detected levels of any compounds reported herein. This Certificate shall not be reproduced except in full, without the written approval of California Ag Labs.

Complete

1 of 4



(530) 599-9001 /www.calaglabs.com Lic# C8-0000001-LIC

CBD Broad Spec Pico - 20240806

Sample ID: 2408CRG1697.4608 Strain: 20240806 Matrix: Concentrates & Extracts Type: Other Sample Size: 1 units; Batch: Produced: Collected: Received: 08/07/2024 Completed: 08/14/2024 Batch#: 20240806 Client Apex Labs CBD Lic. # 221 Lathrop Way Sacramento, CA 95815

Pesticides

Analyte	LOD	LOQ	Limit	Results	Status	Analyte	LOD	LOQ	Limit	Results	Status
	µg/g	µg/g	µg/g	µg/g			µg/g	µg/g	µg/g	µg/g	
Abamectin	0.004	0.031	0.300	ND	Pass	Fludioxonil	0.004	0.031	30.000	ND	Pass
Acephate	800.0	0.031	5.000	ND	Pass	Hexythiazox	0.003	0.031	2.000	ND	Pass
Acequinocyl	0.007	0.031	4.000	ND	Pass	Imazalil	0.010	0.031	0.010	ND	Pass
Acetamiprid	0.004	0.031	5.000	ND	Pass	Imidacloprid	0.005	0.031	3.000	ND	Pass
Aldicarb	0.010	0.031	0.010	ND	Pass	Kresoxim Methyl	0.007	0.031	1.000	ND	Pass
Azoxystrobin	0.006	0.031	40.000	ND	Pass	Malathion	0.009	0.031	5.000	ND	Pass
Bifenazate	0.005	0.031	5.000	ND	Pass	Metalaxyl	0.004	0.031	15.000	ND	Pass
Bifenthrin	0.007	0.031	0.500	ND	Pass	Methiocarb	0.010	0.031	0.010	ND	Pass
Boscalid	0.006	0.031	10.000	ND	Pass	Methomyl	0.006	0.031	0.100	ND	Pass
Captan	0.050	0.061	5.000	ND	Pass	Mevinphos	0.015	0.031	0.015	ND	Pass
Carbaryl	0.003	0.031	0.500	ND	Pass	Myclobutanil	0.007	0.031	9.000	ND	Pass
Carbofuran	0.010	0.031	0.010	ND	Pass	Naled	0.004	0.031	0.500	ND	Pass
Chlorantraniliprole	0.006	0.031	40.000	ND	Pass	Oxamyl	0.004	0.031	0.200	ND	Pass
Chlordane	0.029	0.061	0.030	ND	Pass	Paclobutrazol	0.010	0.031	0.010	ND	Pass
Chlorfenapyr	0.029	0.061	0.030	ND	Pass	Parathion Methyl	0.029	0.061	0.030	ND	Pass
Chlorpyrifos	0.010	0.031	0.010	ND	Pass	Pentachloronitrobenzene	0.024	0.061	0.200	ND	Pass
Clofentezine	0.013	0.031	0.500	ND	Pass	Permethrin	0.011	0.031	20.000	ND	Pass
Coumaphos	0.010	0.031	0.010	ND	Pass	Phosmet	0.005	0.031	0.200	ND	Pass
Cyfluthrin	0.038	0.061	1.000	ND	Pass	Piperonyl Butoxide	0.005	0.031	8.000	ND	Pass
Cypermethrin	0.035	0.061	1.000	ND	Pass	Prallethrin	0.008	0.031	0.400	ND	Pass
Daminozide	0.029	0.061	0.030	ND	Pass	Propiconazole	0.006	0.031	20.000	ND	Pass
Diazinon	0.004	0.031	0.200	ND	Pass	Propoxur	0.010	0.031	0.010	ND	Pass
Dichlorvos	0.010	0.031	0.010	ND	Pass	Pyrethrins	0.006	0.031	1.000	ND	Pass
Dimethoate	0.010	0.031	0.010	ND	Pass	Pyridaben	0.004	0.031	3.000	ND	Pass
Dimethomorph	0.011	0.031	20.000	ND	Pass	Spinetoram	0.016	0.031	3.000	ND	Pass
Ethoprophos	0.010	0.031	0.010	ND	Pass	Spinosad	0.017	0.031	3.000	ND	Pass
Etofenprox	0.010	0.031	0.010	ND	Pass	Spiromesifen	0.007	0.031	12.000	ND	Pass
Etoxazole	0.003	0.031	1.500	ND	Pass	Spirotetramat	0.005	0.031	13.000	ND	Pass
Fenhexamid	0.011	0.031	10.000	ND	Pass	Spiroxamine	0.010	0.031	0.010	ND	Pass
Fenoxycarb	0.010	0.031	0.010	ND	Pass	Tebuconazole	0.006	0.031	2.000	ND	Pass
Fenpyroximate	0.003	0.031	2.000	ND	Pass	Thiacloprid	0.010	0.031	0.010	ND	Pass
Fipronil	0.010	0.031	0.010	ND	Pass	Thiamethoxam	0.006	0.031	4.500	ND	Pass
Flonicamid	0.008	0.031	2.000	ND	Pass	Trifloxystrobin	0.002	0.031	30.000	ND	Pass

Date Tested: 08/14/2024

Method: LC-MS/MS GC-MS/MS SOP-426. LOQ = Limit of Quantitation; Unless otherwise stated all quality control samples performed within specifications established by the Laboratory. Measurement uncertainty is not taken into account when statements of conformity (Pass/fail) are made in this report. The decision rule, i.e. All statements of conformity, in this report are made according to the action limits set by CA-DCC (Pass-results within limits/specifications, Fail-results exceed limits/specifications) and can be found within California Code of Regulations Title 4 Division 19. Department of Cannabis Control





Jordan Brooks Jordan Brooks Chemistry and QA Director 08/14/2024 Confident LIMS All Rights Reserved coa.support@confidentlims.com (866) 506-5866 www.confidentlims.com



confident

Samples obtained preto as the service of the servic

2 of 4

Pass



(530) 599-9001 /www.calaglabs.com Lic# C8-0000001-LIC

CBD Broad Spec Pico - 20240806

Sample ID: 2408CRG1697.4608 Strain: 20240806 Matrix: Concentrates & Extracts Type: Other Sample Size: 1 units; Batch: Produced: Collected: Received: 08/07/2024 Completed: 08/14/2024 Batch#: 20240806 Client Apex Labs CBD Lic. # 221 Lathrop Way Sacramento, CA 95815

Microbials		Pass
Analyte	Results	Status
Shiga toxin-producing E. Coli	Not Detected in 1g	Pass
Salmonella SPP	Not Detected in 1g	Pass
	i de la companya de l	

Date Tested: 08/12/2024

Analyte		Results	Status

Date Tested: 08/12/2024

Microbial Analytes reported as Detected / Not Detected are not considered in the Pass / Fail determination for Microbial Testing

Mycotoxins					Pass
Analyte	LOD	LOQ	Limit	Results	Status
	µg/kg	µg/kg	µg/kg	µg/kg	
B1	4.96	5		ND	Tested
B2	3.56	5		ND	Tested
G1	4.92	5		ND	Tested
G2	4.02	5		ND	Tested
Total Aflatoxins	4.96	5	20	ND	Pass
Ochratoxin A	4.95	5	20	ND	Pass


Date Tested: 08/14/2024

Method: LC-MS/MS SOP-425. LOQ = Limit of Quantitation; Unless otherwise stated all quality control samples performed within specifications established by the Laboratory. Measurement uncertainty is not taken into account when statements of conformity (Pass/fail) are made in this report. The decision rule, i.e. All statements of conformity, in this report are made according to the action limits set by CA-DCC (Pass-results within limits/specifications, Fail-results exceed limits/specifications) and can be found within California Code of Regulations Title 4 Division 19. Department of Cannabis Control

Heavy Metals					Pass
Analyte	LOD	LOQ	Limit	Results	Status
	µg/g	µg/g	µg/g	µg/g	
Arsenic	0.0637	0.0976565	1.5	ND	Pass
Cadmium	0.06455	0.0976565	0.5	ND	Pass
Lead	0.07025	0.0976565	0.5	ND	Pass
Mercury	0.0756	0.0976565	3	ND	Pass

Date Tested: 08/09/2024

Method: ICP-MS SOP-423.LOQ = Limit of Quantitation; Unless otherwise stated all quality control samples performed within specifications established by the Laboratory. Measurement uncertainty is not taken into account when statements of conformity (Pass/fail) are made in this report. The decision rule, i.e. All statements of conformity, in this report are made according to the action limits set by CA-DCC (Pass-results within limits/specifications, Fail-results exceed limits/specifications) and can be found within California Code of Regulations Title 4 Division 19. Department of Cannabis Control



Samples obtained per method: SOP 439 Sampling. Methods: Foreign Matter Analysis Microscopy SOP-421; Moisture Content MOC63u SOP-422; Water Activity Rotronics Water Activity Probe SOP-428. This product has been tested by California Ag Labs using valid testing methodologies and a quality system as required by state law. All LQC samples were performed and met the prescribed acceptance criteria in 4 CCR section 15730, pursuant to 4 CCR section 15726 (e)(13). Values reported relate only to the product tested. California Ag Labs makes no claims as to the efficacy, safety or other risks associated with any detected or non-detected levels of any compounds reported herein. This Certificate shall not be reproduced except in full, without the written approval of California Ag Labs.

3 of 4



(530) 599-9001 /www.calaglabs.com Lic# C8-0000001-LIC

CBD Broad Spec Pico - 20240806

Sample ID: 2408CRG1697.4608 Strain: 20240806 Matrix: Concentrates & Extracts Type: Other Sample Size: 1 units; Batch: Produced: Collected: Received: 08/07/2024 Completed: 08/14/2024 Batch#: 20240806 Client Apex Labs CBD Lic. # 221 Lathrop Way Sacramento, CA 95815

Residual Solvents

Analyte	LOD	LOQ	Limit	Results	Status
	µg/g	µg/g	µg/g	µg/g	
1,2-Dichloro-Ethane	0.225	0.469	1	ND	Pass
Acetone	12.462	46.873	5000	ND	Pass
Acetonitrile	16.464	46.873	410	ND	Pass
Benzene	0.239	0.469	1	ND	Pass
Butane	16.937	46.873	5000	ND	Pass
Chloroform	0.247	0.469	1	ND	Pass
Ethanol	13.762	46.873	5000	ND	Pass
Ethyl-Acetate	12.547	46.873	5000	ND	Pass
Ethyl-Ether	28.899	46.873	5000	ND	Pass
Ethylene Oxide	0.225	0.469	1	ND	Pass
Heptane	11.723	46.873	5000	ND	Pass
Isopropanol	12.209	46.873	5000	ND	Pass
Methanol	22.99	46.873	3000	ND	Pass
Methylene-Chloride	0.258	0.469	1	ND	Pass
n-Hexane	29.171	46.873	290	ND	Pass
Pentane	15.568	46.873	5000	ND	Pass
Propane	17.861	46.873	5000	ND	Pass
Toluene	29.384	46.873	890	ND	Pass
Trichloroethene	0.274	0.469	1	ND	Pass
Xylenes	27.174	46.873	2170	ND	Pass

Date Tested: 08/09/2024

Date Tested: 08/09/2024 Method: HS-GCMS SOP-429. LOQ = Limit of Quantitation; Unless otherwise stated all quality control samples performed within specifications established by the Laboratory. Measurement uncertainty is not taken into account when statements of conformity (Pass/fail) are made in this report. The decision rule, i.e. All statements of conformity, in this report are made according to the action limits set by CA-DCC (Pass-results within limits/specifications, Fail-results exceed limits/specifications) and can be found within California Code of Regulations Title 4 Division 19. Department of Cannabis Control



Samples obtained preto as the service of the servic

4 of 4

Pass